www.opcom.ro



MONTHLY MARKET REPORT







Spot Market Relevant figures for December, 2007:

Number of registered participants on Day Ahead Market: 99

Average number of active market participants: **55** Maximum number of active market participants: **58**

Average price [euros/MWh]: 37.01

Total traded volume [MWh]: **404,939.219** Average traded volume [MWh/h]: **544.273**

DAM quota from net forecasted consumption [%]: 7.95

Value of transactions [euros]: **16,465,659.22**

Spot Market Figures – Monthly Variation:

Period	Total Traded Volume [MWh]	Average Traded Volume [MWh/h]	DAM Quota [%]	Average Price [euros/MWh]	Value of Transactions [euros]
December 2006	378,341.530	508.524	7.76%	62.92	23,532,955.93
December 2007	404,939.219	544.273	7.95%	37.01	16,465,659.22
Variation	+7.03%	+7.03%	+2.52%	-41.18%	-30.03%

Period	Total Traded Volume [MWh]	Average Traded Volume [MWh/h]	DAM Quota [%]	Average Price [euros/MWh]	Value of Transactions [euros]
November 2007	395,437.165	549.218	8.00%	40.17	16,876,738.95
December 2007	404,939.219	544.273	7.95%	37.01	16,465,659.22
Variation	+2.40%	-0.90%	-0.64%	-7.86%	-2.44%

Spot Market Figures - Yearly Variation

Period	Total Traded Volume [MWh]	Average Traded Volume [MWh/h]	DAM Quota [%]	Average Price [euros/MWh]	Value of Transactions [euros]
2006	4,105,930.592	468.714	7.74%	44.78	192,495.635.86
2007	5,043,193.266	575.707	9.33%	47.89	251,683.352.65
Variation	+22.83%	+22.83%	+20.59%	+6.93%	+30.75%

CMBC Relevant figures for December, 2007:

Number of registered participants on Centralized Market for Bilateral Contracts: **91** Traded electricity volume [MWh]: **1,432,540** Bilateral Contracts with Delivery in December:

• Number: **109**

• Electricity Volume [MWh]: **843,633**

• Market Share [%]: 16.57

• Avg. (weighted mean) Price [euros/MWh]: 50.20

• Value [mil. euros]: 42.35

GCM Relevant figures for December, 2007:

Number of registered participants on Centralized Market for Green Certificates: **81** Green Certificates:

• Number: 4,304

• Price [euros/certificate]: 42

For more information about the Power Market results of *December 2007*, the reader is referred to OPCOM website

www.opcom.ro

Day Ahead Market Prices (DAM) December 2007					
Average P	Price ¹ [euros/MWh]	Average Price	for Day ² [euros/MWh]	Average Price	for Night ³ [euros/MWh]
37.01	-7.86%	43.45	-7.36%	24.11	-9.64%

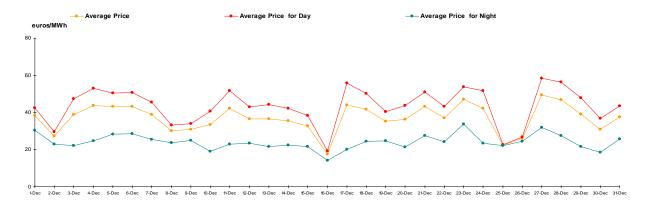


Figure 1: Daily Prices Development

Day Ahead Market Volumes (DAM)	December 2007
Average Volume [MWh/h]	Market Share ⁴ [%]
544.273 -0.90%	7.95



Figure 2: Average Price and Volume Development

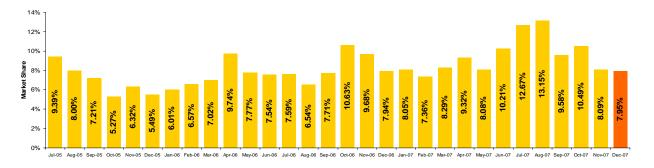


Figure 3: Market Share⁵ Development

¹ Arithmetic Mean of MCPs corresponding all hourly intervals of December 2007.

² Arithmetic Mean of MCPs corresponding to intervals 7-22 of December 2007.

³ Arithmetic Mean of MCPs corresponding to intervals 1-6 and 23-24 of December 2007.

⁴ Market share of quantities traded in DAM during December 2007 from forecasted domestic consumption.

00	d Market for Bilateral Contracts uction (CMBC)		December 2007
Number of (Concluded Contracts	Traded quantity ⁶ [MWh]	
10	+4	1,432,540	+1,120.64%

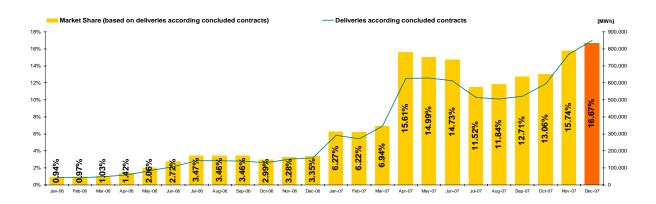


Figure 4: Electricity Deliveries according to Contracts Concluded in CMBC and CMBC-CN (MWh and $\%^7$)

Centralized Market for Green Certificates (CMGC) December 2007				
Price [euros/certificate]	Number of Green Certificates			
42.00 - 0.00%	4,304 +58	.41%		



Figure 5: Price and Number of Traded Green Certificates Evolution

⁵ Excepting December 2007, these are the values calculated dividing trades on DAM by real consumption.

⁶ Volumes traded in CMBC during December 2007.

⁷ Excepting December 2007, market share values are calculated dividing deliveries by real consumption. For December 2007, the forecasted domestic consumption was taken into consideration.



"earning every Day-Ahead your trust"

16-18 Hristo Botev Blvd., Bucharest - 3, ROMANIA - 030236 Phone: +40 (21) 3071 450; Fax: +40 (21) 3071 400 http://www.opcom.ro