
www.opcom.ro



earning every Day-Ahead your trust

MONTHLY MARKET REPORT



December 2009



Day-Ahead Market

Spot Market Relevant figures for December 2009:

Number of registered participants on Day Ahead Market: **98** Number of active market participants [participants/month]: **69** Average number of active market participants [participants/day]: **57** Average price [euros/MWh]: **37.70** Total traded volume [MWh]: **552,475.304** Average traded volume [MWh/h]: **742.574** DAM share of net forecasted consumption [%]: **11.40** Value of transactions [mil. euros]: **22.4**

Period	Total Traded Volume [MWh]	Average Traded Volume [MWh/h]	DAM Share [%]	Average Price [euros/MWh]	Value of Transactions [euros]
December 2008	480,131.340	645.338	10.17%	39.37	20,666,638.95
December 2009	552,475.304	742.574	11.40%	37.70	22,386,151.59
Variation	+15.07%	+15.07%	+12.09%	-4.23%	+8.32%

earning every Day-Ahead your trust"

Period	Total Traded Volume [MWh]	Average Traded Volume [MWh/h]	DAM Share [%]	Average Price [euros/MWh]	Value of Transactions [euros]		
November 2009	460,230.490	639.209	10.26%	28.26	14,188,227.52		
December 2009	552,475.304	742.574	11.40%	37.70	22,386,151.59		
Variation	+20.04%	+16,17%	+11.19%	+33.39%	+57.78%		

Centralized Market for Bilateral Contracts

CMBC Relevant figures for December 2009:

Number of registered participants on CMBC: **102** Traded electricity volume [MWh]: **2,805,820** Number of Traded Offers: **11** Bilateral Contracts with Delivery in *December*.

- Number: **72**
- Electricity Volume [MWh]: 991,162
- Market Share calculated dividing deliveries for December 2009 by the estimated consumption [%]: 22.53
- Avg. (arithmetic mean) Price [euros/MWh]: 44.85
- Avg. (weighted mean) Price [euros/MWh]: **45.23**
- Value [mil. euros]: **44.8**

CMBC-NC Relevant figures for December 2009:

Number of registered participants on CMBC-CN: **69** Traded electricity volume [MWh]: **0** Delivered electricity volume [MWh]: **0**

Centralized Market for Green Certificates

GCM Relevant figures for December 2009:

Number of registered participants on Centralized Market for Green Certificates: **96** Green Certificates:

- Number: **874**
- Price [euros/certificate]: **55**

The number of green certificates traded centralized represents 46.53% from the number of green certificates issued for 2009.

For more information about the Power Market results of *December 2009* the reader is referred to OPCOM website: <u>www.opcom.ro</u>

Day Ahead Ma	rket Prices (e	uros/MWh)		December 2009					
Base (1-24)		Peak (7-22)		Off-Peak (1-6 & 23-2	24)				
37.70	+33.39%	46.81	+32.38%	19.48	+38.43%				
57.70	+33.3770	40.01	+ 32.3070	17.40	+ 30.4370				



Figure 1: Daily DAM price development (base, peak and off-peak)

Day Ahead Market		December 2009
Traded Volume [MWh]	Marke	t Share [%]
552,475.304 +2	20.04% 11.40	

Centralized Market for Bilate	eral Contracts	- Public Auction	December 2009				
Delivery Volume [MWh]		Market Share [%]					
991,162.000	+3.48%	22.53					

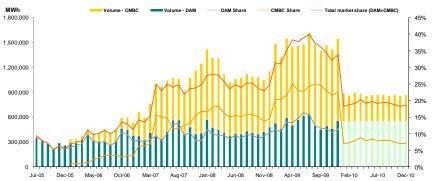
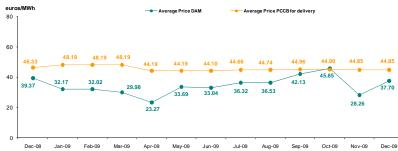


Figure 2: Monthly development for DAM transactions and deliveries according to contracts concluded on CMBC





Centralized Market for Green Certificates													Decemt	ber 20	09	
Number of Green Certificates						P	rice*	[euro	s/cert	e]						
874					-86.6	54%			55.00)				_	0.00%	6
	5.00	Tradeo	d Volume (N	umber of G	reen Certific	ates)	Price*		rice**		I	euros/certifi	icate]			
40,000	55.00	55.00	55.00	55.00	55.00	55.00	55.00	55.00	55.00	55.00	55.00	55.00	60			
35,000 -				51.0	⁰³ 51.8				-	-		_	50			
30,000 - 49.3		45.0	4 50.19		51.6	3 50.9	90 50.96	5 51.06	50.53	50.21	50.16	50.99	- 40			
25,000 -													40			
20,000													30			
15,000 -													- 20			
10,000 -																
5,000 -													- 10			
Dec-0	3 Jan-09	Feb-09	Mar-09	Apr-09	Mav-09	Jun-09	Jul-09	Aug-09	Sep-09	Oct-09	Nov-09	Dec-09				

Figure 4: Monthly development for price and number of traded green certificates

*The price in Romanian curency was converted to euro using the average exchange rate for the last month of the previous year published by National Bank of Romania (BNR). This reference exchange rate respects the provisions of the Law 220/27.10.2008. For March-December 2009, the value of the average exchange rate is equal to 3.9153 lei.

** The price in Romanian curency was converted to euro using the exchange rate published by National Bank of Romania (BNR) in the preceding day of the trading day.



earning every Day-Ahead your trust

earning every Day-Ahead" your trust"

16-18 Hristo Botev Blvd., Bucharest - 3, ROMANIA - 030236 Phone: +40 (21) 3071 450; Fax: +40 (21) 3071 400 http://www.opcom.ro