
www.opcom.ro



earning every Day-Ahead your trust

MONTHLY MARKET REPORT



October 2010



Day-Ahead Market

Spot Market Relevant figures for October 2010:

Number of registered participants on Day Ahead Market: **105** Number of active market participants [participants/month]: **71** Average number of active market participants [participants/day]: **64** Average price [euros/MWh]: **41.98** Total traded volume [MWh]: **806,250.870** Average traded volume [MWh/h]: **1,082.216** DAM share of net forecasted consumption [%]: **18.52** Value of transactions [mil. euros]: **34.16**

Period	Total Traded Volume [MWh]	Average Traded Volume [MWh/h]	DAM Share [%]	Average Price [euros/MWh]	Value of Transactions [euros]
October 2009	489,447.432	656.976	11.31%	45.85	23,184,939.48
October 2010	806,250.870	1,082.216	18.52%	41.98	34,160,737.91
Variation	4 +64.73%	▲ +64.73%	Å +63.81%	-8.43%	+ 47.34%

earning every Day-Ahead your trust"

Period	Total Traded Volume [MWh]	Average Traded Volume [MWh/h]	DAM Share [%]	Average Price [euros/MWh]	Value of Transactions [euros]
September 2010	718,434.377	997.826	17.96%	37.31	27,019,764.77
October 2010	806,250.870	1,082.216	18.52%	41.98	34,160,737.91
Variation	+12.22%	+ 8.46%	▲ +3.11%	+ 12.52%	+ 26.43%

Centralized Market for Bilateral Contracts

CMBC Relevant figures for October 2010:

Number of registered participants on CMBC: Traded electricity volume [MWh]: Number of Traded Offers: Bilateral Contracts with Delivery in *October*.

- Number: **22**
- Electricity Volume [MWh]: 361,685
- Market Share calculated dividing deliveries for October 2010 by the estimated consumption [%]: 8.48
- Avg. (arithmetic mean) Price [euros/MWh]: 38.25
- Avg. (weighted mean) Price [euros/MWh]: 35.86
- Value [mil. euros]: 12.97

CMBC-NC Relevant figures for October 2010:

Number of registered participants on CMBC-CN: **69** Traded electricity volume [MWh]: **840** Delivered electricity volume [MWh]: **840**

Centralized Market for Green Certificates

GCM Relevant figures for October 2010:

Number of registered participants on Centralized Market for Green Certificates: **115** Green Certificates:

- Number: **34,654**
- Price [euros/certificate]: 55

The number of green certificates traded centralized represents 49.07% from the number of green certificates issued for 2010.

For more information about the Power Market results of October 2010 the reader is referred to OPCOM website: <u>www.opcom.ro</u>

Day Ahead Market Prices (euros/MWh)			October 2010		
Base (1-24)		Peak (7-22)		Off-Peak (1-6	& 23-24)
41.98	à +12.52%	45.32	à +15.22%	35.34	à +6.17%

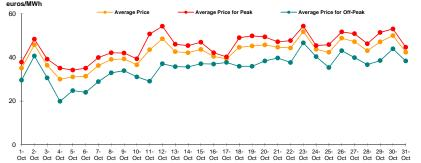


Figure 1: Daily DAM price development (base, peak and off-peak)

Day Ahead Market			October 2010
Traded Volume [MWh]		Market Share [%]	
806,250.870	+ +12.22%	18.52	
600,230.670	112.2270		
Centralized Market for Bil		- Public Auction	October 2010
		- Public Auction Market Share [%]	October 2010

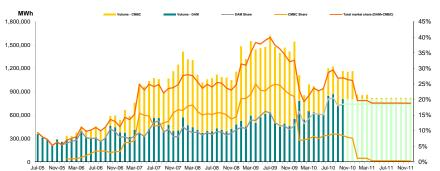
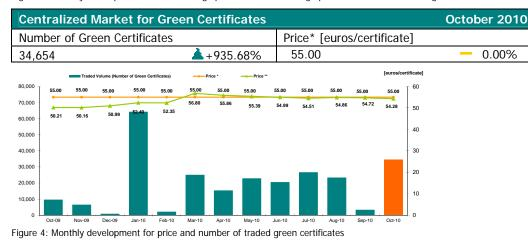


Figure 2: Monthly development for DAM transactions and deliveries according to contracts concluded on CMBC







*The price in Romanian currency was converted to euro using the average exchange rate for the last month of the previous year published by National Bank of Romania (BNR). This reference exchange rate respects the provisions of the Law 220/27.10.2008. For March 2009 - February 2010, the value of the average exchange rate is equal to 3.9153 lei. Starting from March 2010 the value of the average exchange rate is equal to 4.2248 lei. ** The price in Romanian currency was converted to euro using the exchange rate published by National Bank of Romania (BNR) in the preceding day of the trading day.

s/MWh



earning every Day-Ahead your trust

earning every Day-Ahead" your trust"

16-18 Hristo Botev Blvd., Bucharest - 3, ROMANIA - 030236 Phone: +40 (21) 3071 450; Fax: +40 (21) 3071 400 http://www.opcom.ro