
www.opcom.ro



MONTHLY MARKET REPORT



July 2012





Day-Ahead Market

Spot Market Relevant figures for July 2012:

Number of registered participants on Day Ahead Market: **124** Number of active market participants [participants/month]: **79** Average number of active market participants [participants/day]: **74**

Average price (arithmetic mean) [EUR/MWh]: 50.46 Average price (weighted mean) [EUR/MWh]: 51.27 Total traded volume [MWh]: 878,614.132 Average traded volume [MWh/h]: 1,180.933 DAM share of net forecasted consumption [%]: 19.55

Value of transactions [mil. EUR]: 45.05

Period	Total Traded Volume [MWh]	Average Traded Volume [MWh/h]	DAM Share [%]	Average Price [EUR/MWh]	Value of Transactions [EUR]
July 2011	732,466.690	984.498	17.00%	51.19	37,784,623.92
July 2012	878,614.132	1,180.933	19.55%	50.46	45,048,461.57
Variation	+19.95%	+ 19.95%	<u>+15.00%</u>	-1.43%	+19.22%

Period	Total Traded Volume [MWh]	Average Traded Volume [MWh/h]	DAM Share [%]	Average Price [EUR/MWh]	Value of Transactions [EUR]
June 2012	797,085.817	1,107.064	19.45%	41.11	33,218,673.41
July 2012	878,614.132	1,180.933	19.55%	50.46	45,048,461.57
Variation	+10.23%	+6.67%	+0.48%	▲ +22.75%	▲ +35.61%

Intraday Market:

IDM Relevant figures for July 2012:

Number of registered participants on IDM: 51

Number of active market participants [participants/month]: ${\bf 3}$

Total traded volume [MWh]: 300.170 Average traded volume [MWh/h]: 0.403 Value of transactions [EUR]: 19,977.82

Centralized Market for Bilateral ContractsNumber of registered participants on CMBC: 93

Relevant figures for July 2012 - Public Auction mechanism:

Bilateral Contracts Traded in July:

- Number of Traded Offers: 22
- Traded electricity volume [MWh]: 903,250
- Avg. (arithmetic mean) Price [EUR/MWh]: 52.04
- Avg. (weighted mean) Price [EUR/MWh]: 50.15
- Value [mil. EUR]: 45.29

Bilateral Contracts with Delivery in July:

- Number: 58
- Electricity Volume [MWh]: 506,185
- Market Share calculated dividing deliveries for July 2012 by the estimated consumption [%]: 11.76
- Avg. (arithmetic mean) Price [EUR/MWh]: 47.37
- Avg. (weighted mean) Price [EUR/MWh]: 47.10
- Value [mil. EUR]: 23.84

Relevant figures for July 2012 - Continuous Negotiation mechanism:

Standard Contracts traded in July:

- Number of base load forward contracts for one week delivery period: 214
- Number of off-peak forward contracts for one week delivery period: 180
- Traded electricity volume [MWh]: 46,032
- Avg. (weighted mean) Price [EUR/MWh]: 46.14
- Value [mil. EUR]: 2.12

Standard Contracts with Delivery in July:

- Number of base load forward contracts for one week delivery period: 214
- Number of off-peak forward contracts for one week delivery period: 180
- Electricity Volume [MWh]: 34,432
- Market Share out of the estimated consumption [%]: 0.8
- Avg. (weighted mean) Price [EUR/MWh]: 45.91
- Value [mil. EUR]: 1.58

Centralized Market for Green Certificates

GCM Relevant figures for July 2012:

Number of registered participants on Centralized Market for Green Certificates: 212

Number of active market participants [participants/month]: 43

Green Certificates:

- Number: 36,900
- Average price [EUR/certificate]: 55.70

For more information about the Power Market results of July 2012 the reader is referred to OPCOM website: www.opcom.ro






Figure 1: Daily DAM price development (base, peak and off-peak)

Day Ahead Market	July 2012
Traded Volume [MWh]	Market Share [%]
878,614.132	19.55

Centralized Market for Electricity Bilateral Contracts (CMBC and CMBC-CN) July 2012					
Delivery Volume [MWh]	Market Share [%]				
540,617.000	10.76%	12.56			

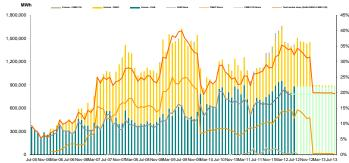


Figure 2: Monthly development for DAM transactions and deliveries according to contracts concluded on centralized market for bilateral contracts



Figure 3: Monthly development for DAM average price and CMBC average price for deliveries according to concluded contracts



Figure 4: Monthly development for price and number of traded green certificates

^{*}The price in Romanian currency was converted to EUR using the average exchange rate for the last month of the previous year published by National Bank of Romania (BNR). This reference exchange rate respects the provisions of the Law 220/27.10.2008, with further amendments and additions. For March 2011 - February 2012, the value of the average exchange rate is equal to 4.2925 lei. Starting from March 2012 the value of the average exchange rate is equal to 4.3267 RON.

average exchange rate is equal to 4.2925 lei. Starting from March 2012 the value of the average exchange rate is equal to 4.3267 RON.

** The price in Romanian currency was converted to EUR using the exchange rate published by National Bank of Romania (BNR) in the preceding day of the trading day.

Beginning with March 2012, the monthly price is calculated as weighted average of the prices of the two sessions organized by OPCOM.



"earning every Day-Ahead your trust"

"earning every Day-Ahead" your trust"

16-18 Hristo Botev Blvd., Bucharest - 3, ROMANIA - 030236 Phone: +40 (21) 3071 450; Fax: +40 (21) 3071 400 http://www.opcom.ro