

Romanian gas and electricity market operator

# **Opcom**

MONTHLY MARKET REPORT
JULY 2021

### Day-Ahead Market - July 2021

Number of registered participants on Day Ahead Market: **364**Number of active market participants [participants/month]: **249**Average number of active market participants [participants/day]: **234** 

Average price (arithmetic mean) [euro/MWh]: **93.84** Average price (weighted mean) [euro/MWh]: **95.62** 

Total traded volume [MWh]: **1,988,074.8** Average traded volume [MWh/h]: **2,672.1** 

DAM Share of forecasted net consumption [%]: 41.03

Value [mil. euro]: **190.11** 

Period	Total Traded Volume [MWh]	Average Traded Volume [MWh/h]	DAM Share [%]	Average Price [euro/MWh]	Value of Transactions [euro]
July 2020	1,854,758.1	2,493.0	41.08%	37.08	69,542,708.93
July 2021	1,988,074.8	2,672.1	41.03%	93.84	190,106,942.55
Variation	<b>▲</b> +7.19%	<b>+7.19%</b>	<b>▼</b> -0.10%	+153.11%	<b>+173.37%</b>

Period	Total Traded Volume [MWh]	Average Traded Volume [MWh/h]	DAM Share [%]	Average Price [euro/MWh]	Value of Transactions [euro]
June 2021	2,176,473.8	3,022.9	50.76%	76.95	166,928,539.88
July 2021	1,988,074.8	2,672.1	41.03%	93.84	190,106,942.55
Variation	-8.66%	-11.60%	-19.16%	+21.96%	+13.89%

### **Intraday Market - July 2021**

Number of registered participants on IDM: 164

Number of active market participants [participants/month]: 90

Average price (weighted mean) [euro/MWh]: **96.30** 

Total traded volume [MWh]: **115,915.9**Average traded volume [MWh/h]: **155.8** 

IDM Share of forecasted net consumption [%]: 2.39

Value [mil. euro]: **11.16** 

Period	Total Traded Volume [MWh]	Average Traded Volume [MWh/h]	DAM Share [%]	Average price (weighted mean) [euro/MWh]	Value of Transactions [euro]
July 2020	37,823.4	50.8	0.84%	37.01	1,399,923.98
July 2021	115,915.9	155.8	2.39%	96.30	11,163,277.04
Variation	+206.47%	<b>+206.47%</b>	<b>+185.62%</b>	<b>+</b> 160.20%	+697.42%

Period	Total Traded Volume [MWh]	Average Traded Volume [MWh/h]	DAM Share [%]	Average price (weighted mean) [euro/MWh]	Value of Transactions [euro]
June 2021	103,130.2	143.2	2.41%	78.36	8,081,419.87
July 2021	115,915.9	155.8	2.39%	96.30	11,163,277.04
Variation	<u>+12.40%</u>	+8.77%	-0.53%	+22.90%	+38.14%

### **Centralised Market for Bilateral Contracts - July 2021**

### Extended Auctions Mechanism - CMBC - EA operational until May 8, 2020

Traded Bilateral Contracts with Delivery in July:

- Number: 97
- Total traded volume [MWh]: 428,677.600
- Market Share of forecasted net consumption [%]: 8.85
- Average price (weighted mean) [euro/MWh]: 48.57
- Value [mil. euro]: **20.82**

#### Flexible Extended Auctions Mechanism - CMBC - EA - flex

Number of registered participants on CMBC-EA: 168

Number of active market participants [participants/month]: 28

Bilateral Contracts Traded in July:

- Number: 24
- Total traded volume [MWh]: 639,845.000
- Average price (weighted mean) [euro/MWh]: 83.91
- Value [mil. euro]: 53.69

Traded Bilateral Contracts with Delivery in July:

- Number: **340**
- Total traded volume [MWh]: 1,366,457.560
- Market Share of forecasted net consumption [%]: 28.20
- Average price (weighted mean) [euro/MWh]: **55.33**
- Value [mil. euro]: **75.61**

### **Continuous Negotiation mechanism**

Number of registered participants on CMBC-CN: 189

Number of active market participants [participants/month]: 50

Standard Contracts traded in July:

- Number of forward contracts: **3,133**
- Total traded volume [MWh]: 324,923.00
- Average price (weighted mean) [euro/MWh]: 84.12
- Value [mil. euro]: 27.33

Traded Standard Contracts with Delivery in July:

- Number of forward contracts: 11,671
- Total traded volume [MWh]: **578,953.60**
- Market Share of forecasted net consumption [%]: 11.95
- Average price (weighted mean) [euro/MWh]: **60.10**
- Value [mil. euro]: **34.79**

### Centralised Market with double continuous negotiation for Electricity Bilateral Contracts

- July 2021

Number of registered participants on CM-OTC: 84

Number of active market participants [participants/month]: 46

Bilateral Contracts Traded in July:

- Total traded volume [MWh]: 3,240,909.0
- Average price (weighted mean) [euro/MWh]: 84.80
- Value [mil. euro]: 274.84

Traded Bilateral Contracts with Delivery in July:

- Total traded volume [MWh]: 2,172,928.0
- Market Share of forecasted net consumption [%]: 44.85
- Average price (weighted mean) [euro/MWh]: 60.76
- Value [mil. euro]: 132.03

### **Centralised Market for Universal Service - July 2021**

Number of registered participants on CMUS: 16

Number of active market participants [participants/month]: 1

Contracts Traded in July:

- Number: 0
- Total traded volume [MWh]: 0
- Average price (weighted mean) [euro/MWh]: -
- Value [mil. euro]: 0.00

Traded Contracts with Delivery in July:

- Number: 0
- Total traded volume [MWh]: 0
- Market Share of forecasted net consumption [%]: 0.00
- Average price (weighted mean) [euro/MWh]: -
- Value [mil. euro]: 0.00

## Centralised Market for Electricity from Renewable Energy Sources Supported by Green Certificates

- July 2021

Number of registered participants on CME-RES-GC: **146**Number of active market participants [participants/month]: **22** 

Contracts Traded in July:

• Number: 6

#### Electricity:

- Total traded volume [MWh]: 15,618.5
- Average price (weighted mean) [euro/MWh]: 72.69
- Value [mil. euro]: **1.14**

### Green Certificates:

- Number: 21,795
- Average price (weighted mean) [euro/certificate]: **29.40**

Traded Contracts with Delivery in July:

- Number: **71** Electricity:
- Total traded volume [MWh]: 84,558.0
- Market Share of forecasted net consumption [%]: 1.75
  Average price (weighted mean) [euro/MWh]: 41.35
- Value [mil. euro]: 3.50

### **Green Certificates Market - July 2021**

Number of registered participants on Green Certificates Market: 932

### **Green Certificates anonymous Centralised Spot Market**

Number of active market participants [participants/month]: 281

Green Certificates traded in July:

- Number: **1,018,800**
- Average price (weighted mean) [euro/certificate]: 29.40

### **Green Certificates anonymous Centralised Term Market**

Number of active market participants [participants/month]: 65

Green Certificates traded in July:

- Number: 0
- Average price (weighted mean) [euro/certificate]:

### Day Ahead Market for Natural Gas - July 2021

Number of registered participants on DAM-NG: 26

Number of active market participants [participants/month]: 0

Average price (weighted mean) [lei/MWh]: -

Total traded volume [MWh]: 0

Value [mil. lei]: **0.00** 

### Centralised Market for Natural Gas - Trading Mechanism PCGN-LN - July 2021

Number of registered participants on PCGN-LN: 29

Number of active market participants [participants/month]: 2

Standard Contracts traded in July:

- Total traded volume [MWh]: **0**
- Average price (weighted mean) [lei/MWh]: -
- Value [mil. lei]: **0.00**

Traded Standard Contracts with Delivery in July:

- Total traded volume [MWh]: 24,800
- Average price (weighted mean) [lei/MWh]: **65.50**
- Value [mil. lei]: 1.62

For more information about the Power Market results of the analyzed month, the reader is referred to OPCOM website: <u>www.opcom.ro</u>

Day Ahead Ma	rket Prices (	euro/MWh)					July 2021
Base (1-24)			Peak (9-20)		Off-Peak (1-	8, 21-24)	
93.84	_	+21.96%	99.70	+27.03%	87.99	_	+16.69%

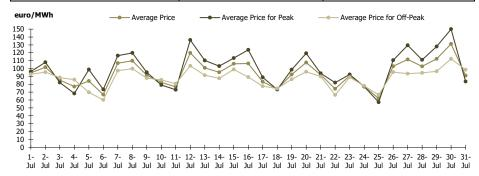


Figure 1: Daily DAM price development (base, peak and off-peak)

Day Ahead Market			July 2021
Traded Volume [MWh]		Market Share [%]	
1,988,074.8	-8.66%	41.03	

Utilisation Rate of ATC available for DAM – SDAC Coupling Results				
July 2021	RO->HU	HU->RO		
ATC available for DAM (MWh)	599,208.0	657,592.0		
DAM Cross Border Flow (MWh)	123,074.1	209,683.1		
Utilisation Rate of ATC for DAM (%)	20.54%	31.89%		

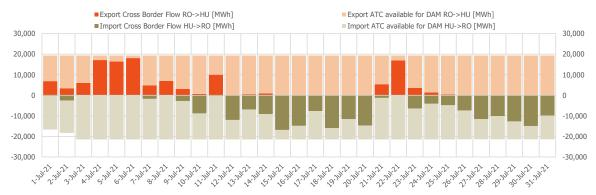


Figure 4: Daily evolution of available ATC for implicit auctions and of cross border flows coupling results on Hungary border - SDAC coupling

Centralised Market for Electricity Bilateral Contracts (CMBC-EA, CMBC-EA-Flex, CMBC-CN, PCE-ESRE-CV)			
		July 2021	
Traded Volume with Deliver	y in the analysed month [MWh]	Market Share [%]	
2,458,647	+10.65%	50.75	

Centralised Market with double continuous negotiation for Electricity Bilateral Contracts			
			July 2021
Traded Volume with Deliv	ery in the analysed month [MWh]	Market Share [%]	
2,172,928	-28.72%	44.85	

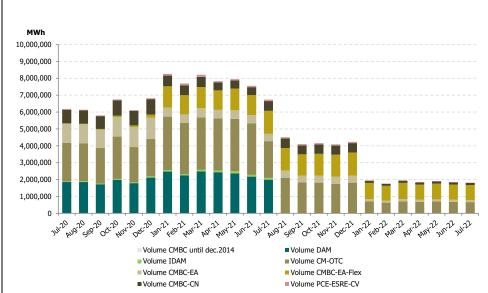


Figure 5: Monthly development of traded volumes on DAM and centralised market for bilateral contracts with delivery in the analysed period



Green Certificates anonymous C	Centralised	Spot Market		July 2021
Number of Green Certificates			Price* [euro/certificate]	
1,018,800	_	+563.67%	29.40	

<b>Green Certificates anonymous Centralised Term Market</b>	July 2021
Number of Green Certificates	Price* [euro/certificate]
0 -	-

<sup>\*</sup>The price in Romanian currency was converted to euro using the average exchange rate for the last month of the previous year published by National Bank of Romania (NBR). This reference exchange rate respects the provisions of the Law 220/27.10.2008, with further amendments and additions.

